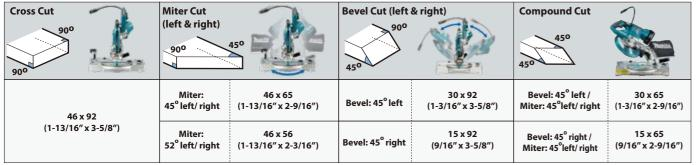


Max. cutting capacity (mm) (hight x width) with 165mm (6-1/2") saw blade





Makita Corporation

3-11-8 Sumiyoshi-cho, Anjo, Aichi, 446-8502 Japan

PRINTED IN JAPAN 201707



Cordless Compound Miter Saw DLS600 165 mm (6-1/2")

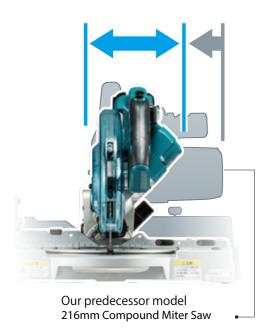







Compact and lightweight body

165 mm (6-1/2")Cordless Compound Miter Saw





Crosscuts up to 46 x 92 mm at 90°

suitable for cutting baseboard of max 90mm often used in construction site despite the compact body (Blade diameter: 165mm).





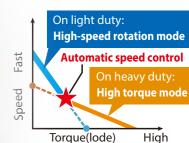
Powerful 5,000RPM



Excellent work amount

When using BL1860B, about 270 baseboards of 15x90mm can be cut by cutting at 45° bevel.





Automatic torque Drive Technology (ADT) adjusts speed and torque during operation for optimum performance



Double bevel design

The saw head can tilt left and right 0° to 45° (up to 46° when using release lever), enabling user to cut a workpiece without flipping it to match each corner.

